Non-Mayoral Departments

Non-Mayoral Departments	461
City Clerk	463
Legislative Support	467
Document Filing	468
Archives	469
City Council	471
City Council Administration	476
City Councilors	
Legislative/Financial Support	478
Finance Commission	
Finance Commission	

Non-Mayoral Departments

Cabinet Mission

These departments are governed independently by appointed or elected officials, but are financed by the City: City Clerk (elected by the City Council); City Council (elected position); Finance Commission (appointed by Governor).

Operating Budget		Total Actual '18	Total Actual 19	Total Approp	Total Budget '21
	City Clerk City Council Finance Commission Total	1,234,257 5,248,445 271,026 6,753,728	1,233,659 5,442,471 276,452 6,952,582	1,346,250 5,721,300 294,446 7,361,996	1,392,267 5,736,400 299,784 7,428,451
External Funds Expenditures		Total Actual '18	Total Actual '19	Total Approp	Total Budget '21
	City Council Total	0 0	27,862 27,862	50,000 50,000	0 0

City Clerk Operating Budget

Maureen Feeney, City Clerk, Appropriation 161000

Department Mission

The mission of the City Clerk's office is to accept, file, record, and maintain all municipal records. The City Clerk publishes the agenda for all City Council meetings, records all Council and related Mayoral actions, and edits and compiles the minutes of Council meetings. The Department also maintains the City Council document system database and publishes all ordinances and amended codes on a yearly basis. The City Clerk is also responsible for overseeing the work of the Archives Commission.

Selected Performance Goals

Legislative Support

- City Council meeting are created, updated, and published on the City of Boston website.
- To distribute copies of the Municipal Code and Annual Supplements.
- To Update the Ordinance section of the Municipal Code and distribute supplements.

Document Filing

- · Scanning and indexing documents.
- Time used for processing documents.

Document Filing

• To receive and record statutory filings as required by law.

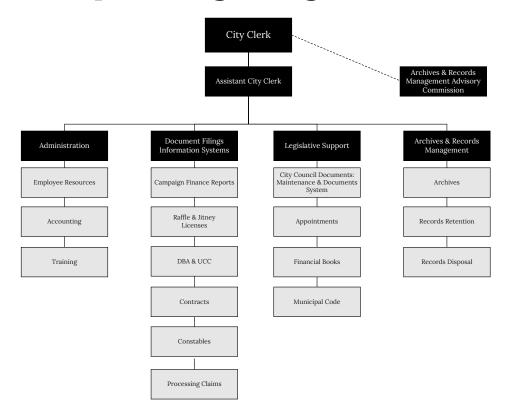
Archives

• To provide archives record center to City departments and the public; provide records disposition services to departments.

Operating Budget	Program Name	Total Actual '18	Total Actual '19	Total Approp	Total Budget '21
	Legislative Support Document Filing Archives	282,801 504,623 446,833	300,989 489,146 443,524	307,775 550,372 488,103	410,287 498,840 483,140
	Total	1,234,257	1,233,659	1,346,250	1,392,267

Operating Budget	Actual '18	Actual '19	Approp '20	Budget '21
Personnel Services Non Personnel	1,133,812 100,445	1,129,957 103,702	1,233,492 112,758	1,268,627 123,640
Total	1,234,257	1,233,659	1,346,250	1,392,267

City Clerk Operating Budget



Authorizing Statutes

- Election of the City Clerk, CBC St. 2 §§ 11, 13, 550, 551; CBC St. 6 § 101; CBC Ord. §§ 2-10.1-2-10.4; M.G.L.A. c. 41, §§ 12-19.
- Duties of the City Clerk, M.G.L.A. c. 41, §§ 12-19; 1988 Mass. Acts ch. 68; M.G.L.A. c.55, § 26; CBC Ord. §§ 2-10.1-2-10.4; CBC Ord. § 2-12.5; CBC Ord. § 5-5.6; CBC Ord. § 5-5.10; CBC Ord. §§ 12-9A.1-12-9A.9; CBC Ord. §18-1.
- City Archives and Records Commission, 1988 Mass. Acts ch. 68.

Description of Services

Services to the public include the sale of various licenses and permits, notarizing and attesting to documents, and filing, recording, and copying papers in the custody of the Clerk. Services to City government consist of providing informational resources and technical assistance, administration of oaths of office, attestation of various legal papers, custody of records, and administration of the state's open meeting law. The Archives Commission oversees the protection of City records, files, and other items of historic interest.

Department History

Personnel Services	FY18 Expenditure	FY19 Expenditure	FY20 Appropriation	FY21 Adopted	Inc/Dec 20 vs 21
51000 Permanent Employees	1,110,310	1,106,168	1,233,492	1,248,283	14,791
51100 Emergency Employees 51200 Overtime	0 23,502	0 23,789	0	0 20,344	0 20,344
51600 Unemployment Compensation	23,302	23,789	0	20,344	0
51700 Workers' Compensation	1 122 012	1120.057	1 222 402	1,200,027	0
Total Personnel Services	1,133,812	1,129,957	1,233,492	1,268,627	35,135
Contractual Services	FY18 Expenditure	FY19 Expenditure	FY20 Appropriation	FY21 Adopted	Inc/Dec 20 vs 21
52100 Communications 52200 Utilities	5,094	4,013	6,500	6,500	0
52400 Snow Removal	0	0	0	0	0
52500 Garbage/Waste Removal	0	0	0	0	0
52600 Repairs Buildings & Structures 52700 Repairs & Service of Equipment	0 3,018	0 4,391	0 4,500	0 4,500	0
52800 Transportation of Persons	4,438	5,779	5,725	7,299	1,574
52900 Contracted Services Total Contractual Services	54,342 66,892	64,258 78,441	70,453 87,178	77,231 95,530	6,778 8,352
	·	•	,	·	,
Supplies & Materials	FY18 Expenditure	FY19 Expenditure	FY20 Appropriation	FY21 Adopted	Inc/Dec 20 vs 21
53000 Auto Energy Supplies 53200 Food Supplies	0	0	0	0	0
53400 Custodial Supplies	0	0	0	0	0
53500 Med, Dental, & Hosp Supply	0	0	0	0	0
53600 Office Supplies and Materials 53700 Clothing Allowance	13,744 1,000	18,350 1,000	16,450 1,000	18,747 1,000	2,297
53800 Educational Supplies & Mat	0	0	0	0	0
53900 Misc Supplies & Materials	0	10.250	0	0	0
Total Supplies & Materials	14,744	19,350	17,450	19,747	2,297
					-
Total Supplies & Materials Current Chgs & Oblig 54300 Workers' Comp Medical	14,744 FY18 Expenditure 0	19,350 FY19 Expenditure 0	17,450 FY20 Appropriation 0	19,747 FY21 Adopted 0	2,297 Inc/Dec 20 vs 21
Total Supplies & Materials Current Chgs & Oblig 54300 Workers' Comp Medical 54400 Legal Liabilities	14,744 FY18 Expenditure	19,350 FY19 Expenditure	17,450 FY20 Appropriation	19,747 FY21 Adopted 0 0	2,297 Inc/Dec 20 vs 21
Total Supplies & Materials Current Chgs & Oblig 54300 Workers' Comp Medical 54400 Legal Liabilities 54500 Aid To Veterans 54600 Current Charges H&I	14,744 FY18 Expenditure 0 0 0 0 0	19,350 FY19 Expenditure 0 0 0 0 0	17,450 FY20 Appropriation 0 0 0 0 0 0	19,747 FY21 Adopted 0 0 0 0 0	2,297 Inc/Dec 20 vs 21 0 0 0 0 0
Total Supplies & Materials Current Chgs & Oblig 54300 Workers' Comp Medical 54400 Legal Liabilities 54500 Aid To Veterans 54600 Current Charges H&I 54700 Indemnification	14,744 FY18 Expenditure 0 0 0 0 0 0 0	19,350 FY19 Expenditure 0 0 0 0 0 0 0	17,450 FY20 Appropriation 0 0 0 0 0 0 0	19,747 FY21 Adopted 0 0 0 0 0 0 0	2,297 Inc/Dec 20 vs 21 0 0 0 0 0 0 0
Total Supplies & Materials Current Chgs & Oblig 54300 Workers' Comp Medical 54400 Legal Liabilities 54500 Aid To Veterans 54600 Current Charges H&I	14,744 FY18 Expenditure 0 0 0 0 0	19,350 FY19 Expenditure 0 0 0 0 0	17,450 FY20 Appropriation 0 0 0 0 0 0	19,747 FY21 Adopted 0 0 0 0 0	2,297 Inc/Dec 20 vs 21 0 0 0 0 0
Total Supplies & Materials Current Chgs & Oblig 54300 Workers' Comp Medical 54400 Legal Liabilities 54500 Aid To Veterans 54600 Current Charges H&I 54700 Indemnification 54800 Reserve Account	14,744 FY18 Expenditure 0 0 0 0 0 0 0 0 0	19,350 FY19 Expenditure 0 0 0 0 0 0 0 0	17,450 FY20 Appropriation 0 0 0 0 0 0 0 0 0	19,747 FY21 Adopted 0 0 0 0 0 0 0 0	2,297 Inc/Dec 20 vs 21 0 0 0 0 0 0 0 0
Total Supplies & Materials Current Chgs & Oblig 54300 Workers' Comp Medical 54400 Legal Liabilities 54500 Aid To Veterans 54600 Current Charges H&I 54700 Indemnification 54800 Reserve Account 54900 Other Current Charges	14,744 FY18 Expenditure 0 0 0 0 0 0 14,580	19,350 FY19 Expenditure 0 0 0 0 0 0 2,934	17,450 FY20 Appropriation 0 0 0 0 0 0 0 8,130	19,747 FY21 Adopted 0 0 0 0 0 0 0 8,363	2,297 Inc/Dec 20 vs 21 0 0 0 0 0 0 0 233
Current Chgs & Oblig 54300 Workers' Comp Medical 54400 Legal Liabilities 54500 Aid To Veterans 54600 Current Charges H&I 54700 Indemnification 54800 Reserve Account 54900 Other Current Charges Total Current Chgs & Oblig Equipment 55000 Automotive Equipment	14,744 FY18 Expenditure 0 0 0 0 0 14,580 14,580	19,350 FY19 Expenditure 0 0 0 0 0 0 2,934 2,934	17,450 FY20 Appropriation 0 0 0 0 0 0 8,130 8,130	19,747 FY21 Adopted 0 0 0 0 0 0 8,363 8,363	2,297 Inc/Dec 20 vs 21 0 0 0 0 0 0 233 233
Current Chgs & Oblig 54300 Workers' Comp Medical 54400 Legal Liabilities 54500 Aid To Veterans 54600 Current Charges H&I 54700 Indemnification 54800 Reserve Account 54900 Other Current Charges Total Current Chgs & Oblig Equipment 55000 Automotive Equipment 55400 Lease/Purchase	14,744 FY18 Expenditure 0 0 0 0 0 14,580 14,580 FY18 Expenditure 0 0	19,350 FY19 Expenditure 0 0 0 0 0 2,934 2,934 FY19 Expenditure 0 0	17,450 FY20 Appropriation 0 0 0 0 0 0 8,130 8,130 FY20 Appropriation 0 0 0	19,747 FY21 Adopted 0 0 0 0 0 0 8,363 8,363 FY21 Adopted 0 0	2,297 Inc/Dec 20 vs 21 0 0 0 0 0 0 233 233 Inc/Dec 20 vs 21 0 0
Current Chgs & Oblig 54300 Workers' Comp Medical 54400 Legal Liabilities 54500 Aid To Veterans 54600 Current Charges H&I 54700 Indemnification 54800 Reserve Account 54900 Other Current Charges Total Current Chgs & Oblig Equipment 55000 Automotive Equipment 55400 Lease/Purchase 55600 Office Furniture & Equipment	14,744 FY18 Expenditure 0 0 0 0 0 14,580 14,580 FY18 Expenditure	19,350 FY19 Expenditure 0 0 0 0 0 2,934 2,934 2,934 FY19 Expenditure 0 0 412	17,450 FY20 Appropriation 0 0 0 0 0 0 8,130 8,130 FY20 Appropriation	19,747 FY21 Adopted 0 0 0 0 0 0 8,363 8,363 FY21 Adopted	2,297 Inc/Dec 20 vs 21 0 0 0 0 0 0 233 233 Inc/Dec 20 vs 21 0
Current Chgs & Oblig 54300 Workers' Comp Medical 54400 Legal Liabilities 54500 Aid To Veterans 54600 Current Charges H&I 54700 Indemnification 54800 Reserve Account 54900 Other Current Charges Total Current Chgs & Oblig Equipment 55000 Automotive Equipment 55400 Lease/Purchase	14,744 FY18 Expenditure 0 0 0 0 0 14,580 14,580 FY18 Expenditure 0 0 3,582	19,350 FY19 Expenditure 0 0 0 0 0 2,934 2,934 FY19 Expenditure 0 0	17,450 FY20 Appropriation 0 0 0 0 0 8,130 8,130 FY20 Appropriation 0 0 0 0 0 0 0 0 0 0 0 0 0 0 0 0 0 0	19,747 FY21 Adopted 0 0 0 0 0 8,363 8,363 FY21 Adopted 0 0 0 0 0 0 0 0 0 0 0 0 0 0 0 0 0 0	2,297 Inc/Dec 20 vs 21 0 0 0 0 0 0 233 233 Inc/Dec 20 vs 21 0 0 0 0 0
Total Supplies & Materials Current Chgs & Oblig 54300 Workers' Comp Medical 54400 Legal Liabilities 54500 Aid To Veterans 54600 Current Charges H&I 54700 Indemnification 54800 Reserve Account 54900 Other Current Charges Total Current Chgs & Oblig Equipment 55000 Automotive Equipment 55400 Lease/Purchase 55600 Office Furniture & Equipment 55900 Misc Equipment	14,744 FY18 Expenditure 0 0 0 0 0 14,580 14,580 14,580 FY18 Expenditure 0 0 3,582 647	19,350 FY19 Expenditure 0 0 0 0 0 2,934 2,934 2,934 FY19 Expenditure 0 412 2,565	17,450 FY20 Appropriation 0 0 0 0 0 0 8,130 8,130 FY20 Appropriation 0 0 0 0 0 0 0 0 0 0 0 0 0 0 0 0 0 0	19,747 FY21 Adopted 0 0 0 0 0 8,363 8,363 FY21 Adopted 0 0 0 0 0 0 0 0 0 0	2,297 Inc/Dec 20 vs 21 0 0 0 0 0 233 233 Inc/Dec 20 vs 21 0 0 0 0 0 0 0 0 0 0 0 0 0 0 0 0 0 0
Current Chgs & Oblig 54300 Workers' Comp Medical 54400 Legal Liabilities 54500 Aid To Veterans 54600 Current Charges H&I 54700 Indemnification 54800 Reserve Account 54900 Other Current Charges Total Current Chgs & Oblig Equipment 55000 Automotive Equipment 55400 Lease/Purchase 55600 Office Furniture & Equipment 55900 Misc Equipment Total Equipment	14,744 FY18 Expenditure 0 0 0 0 0 14,580 14,580 FY18 Expenditure 0 0 3,582 647 4,229	19,350 FY19 Expenditure 0 0 0 0 0 2,934 2,934 2,934 FY19 Expenditure 0 0 412 2,565 2,977	17,450 FY20 Appropriation 0 0 0 0 0 8,130 8,130 FY20 Appropriation 0 0 0 0 0 0 0 0 0 0 0 0 0 0	19,747 FY21 Adopted 0 0 0 0 0 8,363 8,363 FY21 Adopted 0 0 0 0 0 0 0 0 0 0 0 0 0 0 0 0 0 0	2,297 Inc/Dec 20 vs 21 0 0 0 0 0 0 233 233 Inc/Dec 20 vs 21 0 0 0 0 0 0 0 0 0 0 0 0 0 0 0 0 0 0
Current Chgs & Oblig 54300 Workers' Comp Medical 54400 Legal Liabilities 54500 Aid To Veterans 54600 Current Charges H&I 54700 Indemnification 54800 Reserve Account 54900 Other Current Charges Total Current Chgs & Oblig Equipment 55000 Automotive Equipment 55400 Lease/Purchase 55600 Office Furniture & Equipment 55900 Misc Equipment Total Equipment Other 56200 Special Appropriation 57200 Structures & Improvements	14,744 FY18 Expenditure 0 0 0 0 0 14,580 14,580 14,580 FY18 Expenditure 0 0 3,582 647 4,229 FY18 Expenditure 0 0 0	19,350 FY19 Expenditure 0 0 0 0 0 0 2,934 2,934 2,934 FY19 Expenditure 0 412 2,565 2,977 FY19 Expenditure 0 0 0 0 0 0 0 0 0 0 0 0 0 0 0 0 0 0	17,450 FY20 Appropriation 0 0 0 0 0 0 0 8,130 8,130 FY20 Appropriation 0 0 0 0 0 FY20 Appropriation 0 0 0 0 0 0 0 0 0 0 0 0 0 0 0 0 0 0	19,747 FY21 Adopted 0 0 0 0 0 0 8,363 8,363 FY21 Adopted 0 0 0 FY21 Adopted	2,297 Inc/Dec 20 vs 21 0 0 0 0 0 0 233 233 233 Inc/Dec 20 vs 21 0 0 0 Inc/Dec 20 vs 21 0 0 0 0 0 0 0 0 0 0 0 0 0 0 0 0 0 0
Current Chgs & Oblig 54300 Workers' Comp Medical 54400 Legal Liabilities 54500 Aid To Veterans 54600 Current Charges H&I 54700 Indemnification 54800 Reserve Account 54900 Other Current Charges Total Current Chgs & Oblig Equipment 55000 Automotive Equipment 55400 Lease/Purchase 55600 Office Furniture & Equipment 55900 Misc Equipment Total Equipment Other 56200 Special Appropriation 57200 Structures & Improvements 58000 Land & Non-Structure	14,744 FY18 Expenditure 0 0 0 0 0 14,580 14,580 14,580 FY18 Expenditure 0 0 3,582 647 4,229 FY18 Expenditure 0 0 0 0 0 0 0 0 0 0 0 0	19,350 FY19 Expenditure 0 0 0 0 0 0 2,934 2,934 2,934 FY19 Expenditure 0 412 2,565 2,977 FY19 Expenditure 0 0 0 0 0 0 0 0 0 0 0 0 0 0 0 0 0 0	17,450 FY20 Appropriation 0 0 0 0 0 0 0 8,130 8,130 FY20 Appropriation 0 0 0 0 0 FY20 Appropriation 0 0 0 0 0 0 0 0 0 0 0 0 0 0 0 0 0 0	19,747 FY21 Adopted 0 0 0 0 0 8,363 8,363 FY21 Adopted 0 0 0 FY21 Adopted 0 0 0 0 0 0 0 0 0 0 0 0 0 0 0 0 0 0	2,297 Inc/Dec 20 vs 21 0 0 0 0 0 0 233 233 233 Inc/Dec 20 vs 21 0 0 0 0 Inc/Dec 20 vs 21
Current Chgs & Oblig 54300 Workers' Comp Medical 54400 Legal Liabilities 54500 Aid To Veterans 54600 Current Charges H&I 54700 Indemnification 54800 Reserve Account 54900 Other Current Charges Total Current Chgs & Oblig Equipment 55000 Automotive Equipment 55400 Lease/Purchase 55600 Office Furniture & Equipment 55900 Misc Equipment Total Equipment Other 56200 Special Appropriation 57200 Structures & Improvements	14,744 FY18 Expenditure 0 0 0 0 0 14,580 14,580 14,580 FY18 Expenditure 0 0 3,582 647 4,229 FY18 Expenditure	19,350 FY19 Expenditure 0 0 0 0 0 0 2,934 2,934 2,934 FY19 Expenditure 0 412 2,565 2,977 FY19 Expenditure 0 0 0 0 0 0 0 0 0 0 0 0 0 0 0 0 0 0	17,450 FY20 Appropriation 0 0 0 0 0 0 0 8,130 8,130 FY20 Appropriation 0 0 0 0 0 FY20 Appropriation 0 0 0 0 0 0 0 0 0 0 0 0 0 0 0 0 0 0	19,747 FY21 Adopted 0 0 0 0 0 0 8,363 8,363 FY21 Adopted 0 0 0 FY21 Adopted	2,297 Inc/Dec 20 vs 21 0 0 0 0 0 0 233 233 233 Inc/Dec 20 vs 21 0 0 0 Inc/Dec 20 vs 21 0 0 0 0 0 0 0 0 0 0 0 0 0 0 0 0 0 0

Department Personnel

Title	Union Code	Grade	Position	FY21 Salary	Title	Union Code	Grade	Position	FY21 Salary
Adm Assistant	SE1	04	1.00	57,094	Asst City Clerk	EXM	09	1.00	113,658
Adm Sec	SU4	14	1.00	51,472	City Clerk	CDH	NG	1.00	115,316
Admin Asst	SE1	05	5.00	354,850	Head Clerk & Secretary	SU4	13	1.00	58,275
AdminAnl(AsArchivCity/Clrk)	SE1	04	1.00	51,458	Prin_Admin Asst	SE1	09	1.00	116,500
Archivist	SE1	09	1.00	116,500	Senior Admin Asst	SE1	07	1.00	99,243
					Sr Adm Asst	SE1	05	1.00	82,880
					Total			15	1,217,246
					Adjustments				
					Differential Payments				4,000
					Other				27,034
					Chargebacks				0
					Salary Savings				0
					FY21 Total Request				1,248,280

Program 1. Legislative Support

Maureen Feeney, Manager, Organization 161100

Program Description

The Legislative Support Program carries out government functions required by state and local law and manages and maintains the City Council document system database. The program also administers oaths of office and maintains records relative to the appointment or election of City officers. The program maintains and updates the City of Boston Code, advises City officials on the Commonwealth's open meeting law, and maintains copies of City of Boston official reports.

Operating Budget		Actual '18	Actual '19	Approp '20	Budget '21
	Personnel Services Non Personnel	258,314 24,487	276,957 24,032	282,282 25,493	380,274 30,013
	Total	282,801	300,989	307,775	410,287
Performance					

Performance

Goal: City Council meeting are created, updated, and published on the City of Boston website

Performance Measures	Actual '18	Actual '19	Projected '20	Target '21
Records Digitized - Legislative Support	2,923	1,772	1,927	2,200

Goal: To distribute copies of the Municipal Code and Annual Supplements

Performance Measures	Actual '18	Actual '19	Projected '20	Target '21
Codes and Supplements distributed	255	190	177	180

Goal: To receive, prepare, record and distribute financial and legislative documents

Performance Measures	Actual '18	Actual '19	Projected '20	Target '21
Processing Hours - Legislative Support	1,065	2,200	1,856	1900

Goal: To Update the Ordinance section of the Municipal Code and distribute supplements

Performance Measures	Actual '18	Actual '19	Projected '20	Target '21
Annual Code Supplement and CD produced in April	1	1	1	1

Program 2. Document Filing

Maureen Feeney, Manager, Organization 161200

Program Description

The City Clerk is the supervisor of records and the filing agency for the City. The Office of the City Clerk is required to record, file, and maintain indices of public documents.

Opera	ating Budget		Actual '18	Actual '19	Approp '20	Budget '21
		Personnel Services Non Personnel	494,676 9,947	477,493 11,653	537,312 13,060	481,092 17,748
		Total	504,623	489,146	550,372	498,840
Perfo	rmance					
Goal:	Scanning and index	xing documents				
		Performance Measures	Actual '18	Actual '19	Projected '20	Target '21
		Records Digitized	5,737	6,000	5,737	5500
Goal:	Time used for proc	essing documents				
		Performance Measures	Actual '18	Actual '19	Projected '20	Target '21
		Processing Hours - Document Filing	2,923	2,500	2,987	3500
Goal:	To receive and receive	ord statutory filings as required by law				
		Performance Measures	Actual '18	Actual '19	Projected '20	Target '21
		Business Certificate Received & Processed, Physician Certificate Received & Processed, & Claims	7,370	8,000	6,918	7674
		Other Statutory Document Filing & Public Hearing Notices	3,082	2,721	1,831	2800
		Statement of Financial Interest & University Accountability Report	102	80	71	75

Program 3. Archives

Maureen Feeney, Manager, Organization 161300

Program Description

The Archives oversees the preservation of significant records and facilitates improved and cost-effective access to public records by Boston municipal government and its citizens. It also oversees the elimination of obsolete records.

Operating Budget	Actual '18	Actual '19	Approp '20	Budget '21
Personnel Services Non Personnel	380,822 66,011	375,507 68,017	413,898 74,205	407,261 75,879
Total	446,833	443,524	488,103	483,140

Performance

Goal: To provide archives record center to City departments and the public; provide records disposition services to departments

Performance Measures	Actual '18	Actual '19	Projected '20	Target '21
Administrative and Constituent Consultation	1,759	2,059	2,324	1,600
Destruction Approvals (Cu. Ft.)	9,663	1,003	340	1,500
Processing Hours - Archives	2,923	2,500	2,987	3,500
Records Digitized Images	1,971	2,059	2,505	1,600
Records Transfers to Archives & Offsite Storage MB Records Transfers to Archives &	343,390	2792	1,491,008	150,000

City Council Operating Budget

Kim Janey, Council President, Appropriation 112000

Department Mission

As the Legislative body of the City, the City Council serves as a link between the citizens of Boston and their municipal government. Through the filing of legislation, the enactment of orders, ordinances and resolutions, the Council actively represents the diverse interests of Bostonians while ensuring the efficient and cost effective delivery of services. The Council fulfills its obligation as the appropriating authority by analyzing appropriations and loan orders.

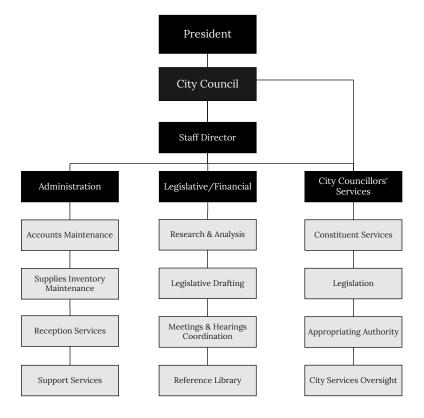
Selected Performance Goals

City Councilors

- To ensure the sustainable and efficient delivery of city services for Boston residents.
- To review, create and/or strengthen policies and laws that address the current and future needs of Boston residents, businesses and organizations.

Operating Budget	Program Name	Total Actual '18	Total Actual '19	Total Approp	Total Budget '21
	Administration	284,685	383,899	457,612	481,145
	City Councilors Legislative/Financial Support	4,425,035 538,725	4,495,360 563,212	4,682,899 580,789	4,677,795 577,460
	Total	5,248,445	5,442,471	5,721,300	5,736,400
External Funds Budget	Fund Name	Total Actual '18	Total Actual '19	Total Approp	Total Budget '21
	Racial Equality Training	0	27,862	50,000	0
	Total	0	27,862	50,000	0
Operating Budget		Actual '18	Actual '19	Approp '20	Budget '21
	Personnel Services Non Personnel	5,057,090 191,355	5,254,376 188,095	5,420,000 301,300	5,420,000 316,400
	Total	5,248,445	5,442,471	5,721,300	5,736,400

City Council Operating Budget



Authorizing Statutes

- Structure of City Council, 1948 Mass. Acts ch. 452, as amended.
- District Representation, 1982 Mass. Acts ch. 605; 1991 Mass. Acts ch. 108; 1986 Mass. Acts ch. 343.

Description of Services

Members draft and file legislation on a wide range of public affairs in Boston designed to improve the quality of life for its citizens. Each year the Council conducts an extensive series of public hearings to review the Mayor's appropriation request for the subsequent fiscal year. After a thorough analysis and determination that the request is fiscally sound, the Council approves an appropriation. Constituent needs are served as directed by each individual councilor.

Department History

Personnel Services	FY18 Expenditure	FY19 Expenditure	FY20 Appropriation	FY21 Adopted	Inc/Dec 20 vs 21
51000 Permanent Employees	4,945,205	5,201,111	5,300,000	5,300,000	0
51100 Emergency Employees 51200 Overtime	0	0	0	0	0
51600 Unemployment Compensation	87,086	35,260	90,000	90,000	0
51700 Workers' Compensation Total Personnel Services	24,799	18,005	30,000	30,000	0
	5,057,090	5,254,376	5,420,000	5,420,000	0
Contractual Services	FY18 Expenditure	FY19 Expenditure	FY20 Appropriation	FY21 Adopted	Inc/Dec 20 vs 21
52100 Communications	2,461	12,742	20,000	20,000	0
52200 Utilities 52400 Snow Removal	0	0	0	0	0
52500 Garbage/Waste Removal	0	0	0	0	0
52600 Repairs Buildings & Structures	0	0	7,000	7,000	0
52700 Repairs & Service of Equipment 52800 Transportation of Persons	4,545	8,971 0	7,600	7,600 0	0
52900 Contracted Services	111,761	115,130	179,500	179,500	0
Total Contractual Services	118,767	136,843	207,100	207,100	0
Supplies & Materials	FY18 Expenditure	FY19 Expenditure	FY20 Appropriation	FY21 Adopted	Inc/Dec 20 vs 21
53000 Auto Energy Supplies	0	0	0	0	0
53200 Food Supplies	7,705	8,220	8,000	8,000	0
53400 Custodial Supplies 53500 Med, Dental, & Hosp Supply	0	0	0	0	0
53600 Office Supplies and Materials	33,809	10,375	31,500	31,500	0
53700 Clothing Allowance	0	0	0	0	0
53800 Educational Supplies & Mat	0	0	0	0	0
53900 Misc Supplies & Materials	0	0	0	0	0
53900 Misc Supplies & Materials Total Supplies & Materials	0 41,514	0 18,595	0 39,500	0 39,500	0
			-	-	
Total Supplies & Materials	41,514	18,595	39,500	39,500	0
Total Supplies & Materials Current Chgs & Oblig 54300 Workers' Comp Medical 54400 Legal Liabilities	41,514 FY18 Expenditure 900 0	18,595 FY19 Expenditure 0 0	39,500 FY20 Appropriation 10,000 0	39,500 FY21 Adopted 10,000 0	0 Inc/Dec 20 vs 21 0 0
Total Supplies & Materials Current Chgs & Oblig 54300 Workers' Comp Medical 54400 Legal Liabilities 54500 Aid To Veterans	41,514 FY18 Expenditure 900 0 0	18,595 FY19 Expenditure 0 0 0 0	39,500 FY20 Appropriation 10,000 0 0	39,500 FY21 Adopted 10,000 0 0	0 Inc/Dec 20 vs 21 0 0 0 0
Total Supplies & Materials Current Chgs & Oblig 54300 Workers' Comp Medical 54400 Legal Liabilities	41,514 FY18 Expenditure 900 0	18,595 FY19 Expenditure 0 0	39,500 FY20 Appropriation 10,000 0	39,500 FY21 Adopted 10,000 0	0 Inc/Dec 20 vs 21 0 0
Total Supplies & Materials Current Chgs & Oblig 54300 Workers' Comp Medical 54400 Legal Liabilities 54500 Aid To Veterans 54600 Current Charges H&I 54700 Indemnification 54800 Reserve Account	41,514 FY18 Expenditure 900 0 0 0 0 0 0 0	18,595 FY19 Expenditure 0 0 0 0 0 0 0 0 0	39,500 FY20 Appropriation 10,000 0 0 0 0 0 0	39,500 FY21 Adopted 10,000 0 0 0 0 0 0	0 Inc/Dec 20 vs 21 0 0 0 0 0 0 0 0
Total Supplies & Materials Current Chgs & Oblig 54300 Workers' Comp Medical 54400 Legal Liabilities 54500 Aid To Veterans 54600 Current Charges H&I 54700 Indemnification 54800 Reserve Account 54900 Other Current Charges	41,514 FY18 Expenditure 900 0 0 0 0 12,652	18,595 FY19 Expenditure 0 0 0 0 0 0 17,190	39,500 FY20 Appropriation 10,000 0 0 0 0 14,200	39,500 FY21 Adopted 10,000 0 0 0 29,300	0 Inc/Dec 20 vs 21 0 0 0 0 0 0 15,100
Total Supplies & Materials Current Chgs & Oblig 54300 Workers' Comp Medical 54400 Legal Liabilities 54500 Aid To Veterans 54600 Current Charges H&I 54700 Indemnification 54800 Reserve Account 54900 Other Current Charges Total Current Chgs & Oblig	41,514 FY18 Expenditure 900 0 0 0 0 12,652 13,552	18,595 FY19 Expenditure 0 0 0 0 0 17,190 17,190	39,500 FY20 Appropriation 10,000 0 0 0 14,200 24,200	39,500 FY21 Adopted 10,000 0 0 0 29,300 39,300	0 Inc/Dec 20 vs 21 0 0 0 0 0 0 15,100
Current Chgs & Oblig 54300 Workers' Comp Medical 54400 Legal Liabilities 54500 Aid To Veterans 54600 Current Charges H&I 54700 Indemnification 54800 Reserve Account 54900 Other Current Charges Total Current Chgs & Oblig Equipment	41,514 FY18 Expenditure 900 0 0 0 0 12,652 13,552 FY18 Expenditure	18,595 FY19 Expenditure 0 0 0 0 0 17,190 17,190 FY19 Expenditure	39,500 FY20 Appropriation 10,000 0 0 0 0 14,200 24,200 FY20 Appropriation	39,500 FY21 Adopted 10,000 0 0 0 29,300 39,300 FY21 Adopted	0 Inc/Dec 20 vs 21 0 0 0 0 0 0 15,100 15,100 Inc/Dec 20 vs 21
Current Chgs & Oblig 54300 Workers' Comp Medical 54400 Legal Liabilities 54500 Aid To Veterans 54600 Current Charges H&I 54700 Indemnification 54800 Reserve Account 54900 Other Current Charges Total Current Chgs & Oblig Equipment 55000 Automotive Equipment	41,514 FY18 Expenditure 900 0 0 0 12,652 13,552 FY18 Expenditure 0	18,595 FY19 Expenditure 0 0 0 0 0 17,190 17,190 FY19 Expenditure 0	39,500 FY20 Appropriation 10,000 0 0 0 10,000 0 14,200 24,200 FY20 Appropriation	39,500 FY21 Adopted 10,000 0 0 0 0 29,300 39,300 FY21 Adopted	0 Inc/Dec 20 vs 21 0 0 0 0 0 0 15,100 15,100 Inc/Dec 20 vs 21
Total Supplies & Materials Current Chgs & Oblig 54300 Workers' Comp Medical 54400 Legal Liabilities 54500 Aid To Veterans 54600 Current Charges H&I 54700 Indemnification 54800 Reserve Account 54900 Other Current Charges Total Current Chgs & Oblig Equipment 55000 Automotive Equipment 55400 Lease/Purchase	41,514 FY18 Expenditure 900 0 0 0 0 12,652 13,552 FY18 Expenditure	18,595 FY19 Expenditure 0 0 0 0 0 17,190 17,190 FY19 Expenditure	39,500 FY20 Appropriation 10,000 0 0 0 10 14,200 24,200 FY20 Appropriation	39,500 FY21 Adopted 10,000 0 0 0 29,300 39,300 FY21 Adopted	0 Inc/Dec 20 vs 21 0 0 0 0 0 0 15,100 15,100 Inc/Dec 20 vs 21
Current Chgs & Oblig 54300 Workers' Comp Medical 54400 Legal Liabilities 54500 Aid To Veterans 54600 Current Charges H&I 54700 Indemnification 54800 Reserve Account 54900 Other Current Charges Total Current Chgs & Oblig Equipment 55000 Automotive Equipment 55400 Lease/Purchase 55600 Office Furniture & Equipment 55900 Misc Equipment	41,514 FY18 Expenditure 900 0 0 0 0 12,652 13,552 FY18 Expenditure 0 0 3,564 13,958	18,595 FY19 Expenditure 0 0 0 0 0 17,190 17,190 FY19 Expenditure 0 0 952 14,515	39,500 FY20 Appropriation 10,000 0 0 0 14,200 24,200 FY20 Appropriation 0 0 8,000 22,500	39,500 FY21 Adopted 10,000 0 0 0 29,300 39,300 FY21 Adopted 0 0 8,000 22,500	0 Inc/Dec 20 vs 21 0 0 0 0 0 0 15,100 15,100 Inc/Dec 20 vs 21 0 0
Current Chgs & Oblig 54300 Workers' Comp Medical 54400 Legal Liabilities 54500 Aid To Veterans 54600 Current Charges H&I 54700 Indemnification 54800 Reserve Account 54900 Other Current Charges Total Current Chgs & Oblig Equipment 55000 Automotive Equipment 55400 Lease/Purchase 55600 Office Furniture & Equipment	41,514 FY18 Expenditure 900 0 0 0 0 12,652 13,552 FY18 Expenditure 0 0 3,564	18,595 FY19 Expenditure 0 0 0 0 0 17,190 17,190 FY19 Expenditure 0 0 952	39,500 FY20 Appropriation 10,000 0 0 0 0 14,200 24,200 FY20 Appropriation 0 0 0 0 8,000	39,500 FY21 Adopted 10,000 0 0 0 29,300 39,300 FY21 Adopted 0 0 8,000	0 Inc/Dec 20 vs 21 0 0 0 0 0 15,100 15,100 Inc/Dec 20 vs 21 0 0 0 0
Current Chgs & Oblig 54300 Workers' Comp Medical 54400 Legal Liabilities 54500 Aid To Veterans 54600 Current Charges H&I 54700 Indemnification 54800 Reserve Account 54900 Other Current Charges Total Current Chgs & Oblig Equipment 55000 Automotive Equipment 55400 Lease/Purchase 55600 Office Furniture & Equipment 55900 Misc Equipment	41,514 FY18 Expenditure 900 0 0 0 0 12,652 13,552 FY18 Expenditure 0 0 3,564 13,958	18,595 FY19 Expenditure 0 0 0 0 0 17,190 17,190 FY19 Expenditure 0 0 952 14,515	39,500 FY20 Appropriation 10,000 0 0 0 14,200 24,200 FY20 Appropriation 0 0 8,000 22,500	39,500 FY21 Adopted 10,000 0 0 0 29,300 39,300 FY21 Adopted 0 0 8,000 22,500	0 Inc/Dec 20 vs 21 0 0 0 0 0 15,100 15,100 Inc/Dec 20 vs 21 0 0 0 0
Total Supplies & Materials Current Chgs & Oblig 54300 Workers' Comp Medical 54400 Legal Liabilities 54500 Aid To Veterans 54600 Current Charges H&I 54700 Indemnification 54800 Reserve Account 54900 Other Current Charges Total Current Chgs & Oblig Equipment 55000 Automotive Equipment 55400 Lease/Purchase 55600 Office Furniture & Equipment 55900 Misc Equipment Total Equipment Other 56200 Special Appropriation	41,514 FY18 Expenditure 900 0 0 0 12,652 13,552 FY18 Expenditure 0 0 3,564 13,958 17,522	18,595 FY19 Expenditure 0 0 0 0 17,190 17,190 FY19 Expenditure 0 0 952 14,515 15,467	39,500 FY20 Appropriation 10,000 0 0 0 14,200 24,200 FY20 Appropriation 0 0 8,000 22,500 30,500	39,500 FY21 Adopted 10,000 0 0 0 29,300 39,300 FY21 Adopted 0 8,000 22,500 30,500	0 Inc/Dec 20 vs 21 0 0 0 0 15,100 Inc/Dec 20 vs 21 0 0 0 0 0 0 0 0 0 0 0
Total Supplies & Materials Current Chgs & Oblig 54300 Workers' Comp Medical 54400 Legal Liabilities 54500 Aid To Veterans 54600 Current Charges H&I 54700 Indemnification 54800 Reserve Account 54900 Other Current Charges Total Current Chgs & Oblig Equipment 55000 Automotive Equipment 55400 Lease/Purchase 55600 Office Furniture & Equipment 55900 Misc Equipment Total Equipment Other 56200 Special Appropriation 57200 Structures & Improvements	41,514 FY18 Expenditure 900 0 0 0 0 12,652 13,552 FY18 Expenditure 0 0 3,564 13,958 17,522 FY18 Expenditure 0 0 0	18,595 FY19 Expenditure 0 0 0 0 0 17,190 17,190 17,190 FY19 Expenditure 0 0 952 14,515 15,467 FY19 Expenditure 0 0 0 0 0 0 0 0 0 0 0 0 0 0 0 0 0 0	39,500 FY20 Appropriation 10,000 0 0 0 0 14,200 24,200 FY20 Appropriation 0 0 8,000 22,500 30,500 FY20 Appropriation 0 0 0 0 0 0 0 0 0 0 0 0 0 0 0 0 0 0	39,500 FY21 Adopted 10,000 0 0 0 29,300 39,300 FY21 Adopted 0 8,000 22,500 30,500 FY21 Adopted 0 0 0 0 0 0 0 0 0 0 0 0 0 0 0 0 0 0	0 Inc/Dec 20 vs 21 0 0 0 0 0 15,100 15,100 Inc/Dec 20 vs 21 0 0 0 Inc/Dec 20 vs 21
Total Supplies & Materials Current Chgs & Oblig 54300 Workers' Comp Medical 54400 Legal Liabilities 54500 Aid To Veterans 54600 Current Charges H&I 54700 Indemnification 54800 Reserve Account 54900 Other Current Charges Total Current Chgs & Oblig Equipment 55000 Automotive Equipment 55400 Lease/Purchase 55600 Office Furniture & Equipment 55900 Misc Equipment Total Equipment Other 56200 Special Appropriation 57200 Structures & Improvements 58000 Land & Non-Structure	41,514 FY18 Expenditure 900 0 0 0 0 12,652 13,552 FY18 Expenditure 0 0 3,564 13,958 17,522 FY18 Expenditure 0 0 0 0 0 0 0 0 0 0	18,595 FY19 Expenditure 0 0 0 0 0 17,190 17,190 17,190 FY19 Expenditure 0 0 952 14,515 15,467 FY19 Expenditure 0 0 0 0 0 0 0 0 0 0 0 0 0 0 0 0 0	39,500 FY20 Appropriation 10,000 0 0 0 0 14,200 24,200 FY20 Appropriation 0 0 8,000 22,500 30,500 FY20 Appropriation 0 0 0 0 0 0 0 0 0 0 0 0 0 0 0 0 0 0	39,500 FY21 Adopted 10,000 0 0 0 29,300 39,300 FY21 Adopted 0 8,000 22,500 30,500 FY21 Adopted 0 0 0 0 0 0 0 0 0 0 0 0 0 0 0 0 0 0	0 Inc/Dec 20 vs 21 0 0 0 0 15,100 15,100 Inc/Dec 20 vs 21 0 0 0 Inc/Dec 20 vs 21
Total Supplies & Materials Current Chgs & Oblig 54300 Workers' Comp Medical 54400 Legal Liabilities 54500 Aid To Veterans 54600 Current Charges H&I 54700 Indemnification 54800 Reserve Account 54900 Other Current Charges Total Current Chgs & Oblig Equipment 55000 Automotive Equipment 55400 Lease/Purchase 55600 Office Furniture & Equipment 55900 Misc Equipment Total Equipment Other 56200 Special Appropriation 57200 Structures & Improvements	41,514 FY18 Expenditure 900 0 0 0 0 12,652 13,552 FY18 Expenditure 0 0 3,564 13,958 17,522 FY18 Expenditure 0 0 0	18,595 FY19 Expenditure 0 0 0 0 0 17,190 17,190 17,190 FY19 Expenditure 0 0 952 14,515 15,467 FY19 Expenditure 0 0 0 0 0 0 0 0 0 0 0 0 0 0 0 0 0 0	39,500 FY20 Appropriation 10,000 0 0 0 0 14,200 24,200 FY20 Appropriation 0 0 8,000 22,500 30,500 FY20 Appropriation 0 0 0 0 0 0 0 0 0 0 0 0 0 0 0 0 0 0	39,500 FY21 Adopted 10,000 0 0 0 29,300 39,300 FY21 Adopted 0 8,000 22,500 30,500 FY21 Adopted 0 0 0 0 0 0 0 0 0 0 0 0 0 0 0 0 0 0	0 Inc/Dec 20 vs 21 0 0 0 0 0 15,100 15,100 Inc/Dec 20 vs 21 0 0 0 Inc/Dec 20 vs 21

Department Personnel

Title	Union Code	Grade	Position	FY21 Salary	Title	Union Code	Grade	Position	FY21 Salary
Admin Asst (CC)	CCE	NG	22.00	703,802	Dir of Legislative Budget Analysis	CCS	NG	1.00	81,825
Administrative & Technical Asst	CCS	NG	1.00	48,328	Legislative Assistant	CCS	NG	1.00	50,137
Business Manager (CC)	CCS	NG	1.00	63,901	Off Manager	CCS	NG	1.00	46,026
Central Staff Director	CCS	NG	1.00	91,089	Research & Policy Director	CCS	NG	1.00	75,978
City Councilor	CCE	NG	13.00	1,349,197	Secretary_CC	CCE	NG	68.00	2,034,534
City Messenger & Sr Legislative Asst	ccs	NG	1.00	64,246	Sr Legislative Asst & Budget Analyst	CCS	NG	2.00	116,389
Compliance Director & Staff Counsel	CCS	NG	1.00	91,197	Television Operations & Tech Manager	CCS	NG	1.00	69,833
					Total			115	4,886,482
					Adjustments				
					Differential Payments				0
					Other				423,262
					Chargebacks				0
					Salary Savings				-9,745
					FY21 Total Request		•	•	5,299,999

External Funds History

Personnel Services	FY18 Expenditure	FY19 Expenditure	FY20 Appropriation	FY21 Adopted	Inc/Dec 20 vs 21
51000 Permanent Employees	0	0	0	0	0
51100 Emergency Employees 51200 Overtime	0	0	0	0	0
51300 Part Time Employees	0	0	0	0	0
51400 Health Insurance 51500 Pension & Annuity	0	0	0	0	0
51600 Unemployment Compensation	0	0	0	0	0
51700 Workers' Compensation 51800 Indirect Costs	0	0	0	0	0
51900 Medicare Total Personnel Services	0	0	0	0	0
Contractual Services	FY18 Expenditure	FY19 Expenditure	FY20 Appropriation	FY21 Adopted	Inc/Dec 20 vs 21
	0	0	0	0	0
52100 Communications 52200 Utilities	0	0	0	0	0
52400 Snow Removal	0	0	0	0	0
52500 Garbage/Waste Removal 52600 Repairs Buildings & Structures	0	0	0	0	0
52700 Repairs & Service of Equipment 52800 Transportation of Persons	0	0	0	0	0
52900 Contracted Services	0	26,637	50,000	0	0
Total Contractual Services	0	26,637	50,00	0	0
Supplies & Materials	FY18 Expenditure	FY19 Expenditure	FY20 Appropriation	FY21 Adopted	Inc/Dec 20 vs 21
53000 Auto Energy Supplies	0	0	0	0	0
53200 Food Supplies 53400 Custodial Supplies	0	1,225 0	0	0	0
53500 Med, Dental, & Hosp Supply	0	0	0	0	0
53600 Office Supplies and Materials 53700 Clothing Allowance	0	0	0	0	0
53800 Educational Supplies & Mat 53900 Misc Supplies & Materials	0	0	0	0	0
Total Supplies & Materials	0	1,225	0	0	0
Current Chgs & Oblig	FY18 Expenditure	FY19 Expenditure	FY20 Appropriation	FY21 Adopted	Inc/Dec 20 vs 21
54300 Workers' Comp Medical	0	0	0	0	0
54400 Legal Liabilities 54600 Current Charges H&I	0	0	0	0	0
54700 Indemnification	0	0	0	0	0
54800 Reserve Account 54900 Other Current Charges	0	0	0	0	0
Total Current Chgs & Oblig	0	0	0	0	0
Equipment	FY18 Expenditure	FY19 Expenditure	FY20 Appropriation	FY21 Adopted	Inc/Dec 20 vs 21
55000 Automotive Equipment	0	0	0	0	0
55400 Lease/Purchase 55600 Office Furniture & Equipment	0	0	0	0	0
55900 Misc Equipment	0	0	0	0	0
Total Equipment	0	0	0	0	0
Other	FY18 Expenditure	FY19 Expenditure	FY20 Appropriation	FY21 Adopted	Inc/Dec 20 vs 21
56200 Special Appropriation 57200 Structures & Improvements	0	0	0	0	0
58000 Land & Non-Structure	0	0	0	0	0
Total Other	0	0	0	0	0
Grand Total	0	27,862	50,000	0	0

Program 1. City Council Administration

Yuleidy Valdez, Manager, Organization 112100

Program Description

The Administration Program is responsible for providing staff resources and administrative direction to City Council programs. It also oversees budgeting, purchasing, information systems, and personnel matters for the City Council.

Operating Budget		Actual '18	Actual '19	Approp '20	Budget '21
	Personnel Services Non Personnel	248,908 35,777	281,149 102,750	362,612 95,000	371,045 110,100
Ī	'otal	284,685	383,899	457,612	481,145

Program 2. City Councilors

Kim Janey, Manager, Organization 112200

Program Description

The City Councilors program provides a liaison between Bostonians and their municipal government, and advocates on behalf of constituent needs at the city department, state, and federal levels. The program also translates appropriate citizen concerns into Council legislation.

Operating Budget	Actual '18	Actual '19	Approp '20	Budget '21
Personnel Services Non Personnel	4,275,194 149,841	4,436,632 58,728	4,510,799 172,100	4,505,695 172,100
Total	4,425,035	4,495,360	4,682,899	4,677,795

Performance

Goal: To ensure the sustainable and efficient delivery of city services for Boston residents

Performance Measures	Actual '18	Actual '19	Projected '20	Target '21
Administrative Matters	392	419	399	420
Appropriations & Loan Orders	68	61	43	64
Grants	84	103	111	110

Goal: To maximize opportunities for citizen input into the Council's legislative process

Performance Measures	Actual '18	Actual '19	Projected '20	Target '21
Legislative matters receiving public hearing	186	185	204	190
Orders for Hearings	101	112	113	120
Public hearings held	114	133	146	120

Goal: To review, create and/or strengthen policies and laws that address the current and future needs of Boston residents, businesses and organizations

Performance Measures	Actual '18	Actual '19	Projected '20	Target '21
Council working sessions and meetings	15	16	20	15
Home Rule Petitions	12	9	8	10
Hours of Council meetings, hearings and working sessions	258	308	338	300
Legislative Resolutions	45	45	67	45
Ordinances	11	8	8	13
Regular Council sessions	34	35	35	35

Program 3. Legislative/Financial Support

Yuleidy Valdez, Manager, Organization 112300

Program Description

The mission of the Legislative/Financial Support Program is to provide research and draft legislation to be filed by City Councilors and provide analysis of legislation introduced by the Mayor. The program also provides a comprehensive analysis of the operating and capital budgets. The program maintains the Council's municipal reference library, furnishing City departments and the general public with information on municipal government.

Operating Budget		Actual '18	Actual '19	Approp '20	Budget '21
	Personnel Services Non Personnel	532,988 5,737	536,595 26,617	546,589 34,200	543,260 34,200
	Total	538,725	563,212	580,789	577,460

Finance Commission Operating Budget

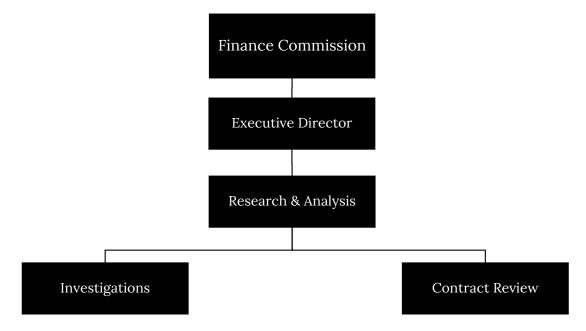
Matt Cahill, Director, Appropriation 193000

Department Mission

The mission of the Finance Commission is to investigate matters relating to appropriations, loans, expenditures, accounts and methods of administration affecting the City of Boston or Suffolk County, or any department thereof which the Commission determines requires investigation. The Commission reports its findings to the Mayor, the City Council, and the general public.

Operating Budget	Program Name	Total Actual '18	Total Actual '19	Total Approp	Total Budget '21
	Finance Commission	271,026	276,452	294,446	299,784
	Total	271,026	276,452	294,446	299,784
Operating Budget		Actual '18	Actual '19	Approp '20	Budget '21
Operating Budget	Personnel Services Non Personnel	Actual 18 269,473 1,553	Actual '19 274,557 1,895	287,196 7,250	Budget '21 292,534 7,250

Finance Commission Operating Budget



Authorizing Statutes

- Finance Commission, 1908 Mass. Acts ch. 562; 1909 Mass. Acts ch. 486, § 17.
- Duties, 1909 Mass. Acts ch. 486, § 18-19; 1948 Mass. Acts ch. 261.
- Referrals to Finance Commission by the Mayor, Auditor, or Collector-Treasurer, 1909 Mass. Acts ch. 486, § 18-19; 1948 Mass. Acts ch. 452, §§ 49-50.
- Expenses, 1965 Mass. Acts ch. 894.
- Powers, Penalties, Perjury, Depositions, Protection Against Self-Incrimination, 1909 Mass. Acts ch. 486, §§ 20-21, as amended.
- Off-Street Parking Facilities, Eminent Domain, 1946 Mass. Acts ch. 474, § 1a, as amended.

Description of Services

The Finance Commission conducts investigations into all matters it deems appropriate. The Commission hires independent staff who conduct many of the investigations, with the Commission publishing and presenting all final reports. The Finance Commission also reviews, and if necessary investigates, all contracts referred to it and reports its findings and recommendations to the Mayor.

Department History

Personnel Services	FY18 Expenditure	FY19 Expenditure	FY20 Appropriation	FY21 Adopted	Inc/Dec 20 vs 21
51000 Permanent Employees	269,473	274,557	287,196	292,534	5,338
51100 Emergency Employees	0	0	0	0	0
51200 Overtime 51600 Unemployment Compensation	0	0	0	0	0
51700 Workers' Compensation	0	0	0	0	0
Total Personnel Services	269,473	274,557	287,196	292,534	5,338
Contractual Services	FY18 Expenditure	FY19 Expenditure	FY20 Appropriation	FY21 Adopted	Inc/Dec 20 vs 21
52100 Communications	1,184	1,327	2,000	2,000	0
52200 Utilities	0	0	0	0	0
52400 Snow Removal	0	0	0	0	0
52500 Garbage/Waste Removal	0	0	0	0	0
52600 Repairs Buildings & Structures 52700 Repairs & Service of Equipment	0	0	250	250	0
52800 Transportation of Persons	302	302	600	600	0
52900 Contracted Services	0	0	1,500	1,500	0
Total Contractual Services	1,486	1,629	4,350	4,350	0
Supplies & Materials	FY18 Expenditure	FY19 Expenditure	FY20 Appropriation	FY21 Adopted	Inc/Dec 20 vs 21
53000 Auto Energy Supplies	0	0	0	0	0
53200 Food Supplies	0	0	0	0	0
53400 Custodial Supplies	0	0	0	0	0
53500 Med, Dental, & Hosp Supply	0	0	0	0	0
53600 Office Supplies and Materials 53700 Clothing Allowance	67 0	150 0	525 0	525 0	0
53800 Educational Supplies & Mat	0	0	0	0	0
	0		0		2
53900 Misc Supplies & Materials	0	0	0	0	0
Total Supplies & Materials	67	150	525	525	0
Total Supplies & Materials	67	150	525	525	0
Total Supplies & Materials Current Chgs & Oblig 54300 Workers' Comp Medical 54400 Legal Liabilities	67 FY18 Expenditure 0 0	150 FY19 Expenditure 0 0	525 FY20 Appropriation 0 0	525 FY21 Adopted 0 0	0 Inc/Dec 20 vs 21 0 0
Total Supplies & Materials Current Chgs & Oblig 54300 Workers' Comp Medical 54400 Legal Liabilities 54500 Aid To Veterans	67 FY18 Expenditure 0 0 0 0	150 FY19 Expenditure 0 0 0 0	525 FY20 Appropriation 0 0 0 0	525 FY21 Adopted 0 0 0 0	0 Inc/Dec 20 vs 21 0 0 0 0
Total Supplies & Materials Current Chgs & Oblig 54300 Workers' Comp Medical 54400 Legal Liabilities 54500 Aid To Veterans 54600 Current Charges H&I	67 FY18 Expenditure 0 0 0 0 0	150 FY19 Expenditure 0 0 0 0 0 0	525 FY20 Appropriation 0 0 0 0 0 0	525 FY21 Adopted 0 0 0 0 0	0 Inc/Dec 20 vs 21 0 0 0 0
Total Supplies & Materials Current Chgs & Oblig 54300 Workers' Comp Medical 54400 Legal Liabilities 54500 Aid To Veterans 54600 Current Charges H&I 54700 Indemnification	67 FY18 Expenditure 0 0 0 0 0 0 0	150 FY19 Expenditure 0 0 0 0 0 0 0	525 FY20 Appropriation 0 0 0 0 0 0 0 0	525 FY21 Adopted 0 0 0 0 0 0 0	0 Inc/Dec 20 vs 21 0 0 0 0
Total Supplies & Materials Current Chgs & Oblig 54300 Workers' Comp Medical 54400 Legal Liabilities 54500 Aid To Veterans 54600 Current Charges H&I 54700 Indemnification 54800 Reserve Account	67 FY18 Expenditure 0 0 0 0 0	150 FY19 Expenditure 0 0 0 0 0 0	525 FY20 Appropriation 0 0 0 0 0 0	525 FY21 Adopted 0 0 0 0 0	0 Inc/Dec 20 vs 21 0 0 0 0
Total Supplies & Materials Current Chgs & Oblig 54300 Workers' Comp Medical 54400 Legal Liabilities 54500 Aid To Veterans 54600 Current Charges H&I 54700 Indemnification	67 FY18 Expenditure 0 0 0 0 0 0 0 0 0	150 FY19 Expenditure 0 0 0 0 0 0 0 0 0	525 FY20 Appropriation 0 0 0 0 0 0 0 0 0 0	525 FY21 Adopted 0 0 0 0 0 0 0 0 0	0 Inc/Dec 20 vs 21 0 0 0 0 0
Total Supplies & Materials Current Chgs & Oblig 54300 Workers' Comp Medical 54400 Legal Liabilities 54500 Aid To Veterans 54600 Current Charges H&I 54700 Indemnification 54800 Reserve Account 54900 Other Current Charges	67 FY18 Expenditure 0 0 0 0 0 0 0 0 0 0 0	150 FY19 Expenditure 0 0 0 0 0 0 0 116	525 FY20 Appropriation 0 0 0 0 0 0 0 0 250	525 FY21 Adopted 0 0 0 0 0 0 0 250	0 Inc/Dec 20 vs 21 0 0 0 0 0 0 0 0 0 0 0 0 0 0 0 0 0 0 0
Total Supplies & Materials Current Chgs & Oblig 54300 Workers' Comp Medical 54400 Legal Liabilities 54500 Aid To Veterans 54600 Current Charges H&I 54700 Indemnification 54800 Reserve Account 54900 Other Current Charges Total Current Chgs & Oblig Equipment	67 FY18 Expenditure 0 0 0 0 0 0 0 0 0 0 0	150 FY19 Expenditure 0 0 0 0 0 0 116 116	525 FY20 Appropriation 0 0 0 0 0 0 250 250	525 FY21 Adopted 0 0 0 0 0 0 250 250	0 Inc/Dec 20 vs 21 0 0 0 0 0 0 0 0 0 0 0 0 0 0 0 0 0 0 0
Total Supplies & Materials Current Chgs & Oblig 54300 Workers' Comp Medical 54400 Legal Liabilities 54500 Aid To Veterans 54600 Current Charges H&I 54700 Indemnification 54800 Reserve Account 54900 Other Current Charges Total Current Chgs & Oblig	67 FY18 Expenditure 0 0 0 0 0 0 0 0 FY18 Expenditure	150 FY19 Expenditure 0 0 0 0 0 116 116 FY19 Expenditure	525 FY20 Appropriation 0 0 0 0 0 0 250 250 FY20 Appropriation	525 FY21 Adopted 0 0 0 0 0 0 250 250 FY21 Adopted	0 Inc/Dec 20 vs 21 0 0 0 0 0 0 0 0 Inc/Dec 20 vs 21
Total Supplies & Materials Current Chgs & Oblig 54300 Workers' Comp Medical 54400 Legal Liabilities 54500 Aid To Veterans 54600 Current Charges H&I 54700 Indemnification 54800 Reserve Account 54900 Other Current Charges Total Current Chgs & Oblig Equipment 55000 Automotive Equipment 55400 Lease/Purchase 55600 Office Furniture & Equipment	67 FY18 Expenditure 0 0 0 0 0 0 0 0 FY18 Expenditure 0 0 0 0 0 0	150 FY19 Expenditure 0 0 0 0 0 116 116 116 FY19 Expenditure 0 0 0 0	525 FY20 Appropriation 0 0 0 0 0 0 250 250 250 FY20 Appropriation 0 0 0 0 0 0 0 0 0 0 0 0 0 0 0 0 0 0	525 FY21 Adopted 0 0 0 0 0 0 250 250 FY21 Adopted 0 0 0 0 0 0 0 0 0 0 0 0 0 0 0 0 0 0	0 Inc/Dec 20 vs 21 0 0 0 0 0 0 0 0 Inc/Dec 20 vs 21
Total Supplies & Materials Current Chgs & Oblig 54300 Workers' Comp Medical 54400 Legal Liabilities 54500 Aid To Veterans 54600 Current Charges H&I 54700 Indemnification 54800 Reserve Account 54900 Other Current Charges Total Current Chgs & Oblig Equipment 55000 Automotive Equipment 55400 Lease/Purchase 55600 Office Furniture & Equipment 55900 Misc Equipment	67 FY18 Expenditure 0 0 0 0 0 0 0 0 0 FY18 Expenditure 0 0 0 0 0 0 0 0 0 0 0 0 0 0 0 0 0 0	150 FY19 Expenditure 0 0 0 0 0 116 116 116 FY19 Expenditure 0 0 0 0 0 0 0 0 0 0 0 0 0 0 0 0 0 0	FY20 Appropriation 0 0 0 0 0 0 250 250 250 FY20 Appropriation 0 0 0 0 2,125	525 FY21 Adopted 0 0 0 0 0 250 250 FY21 Adopted 0 0 0 2,125	Inc/Dec 20 vs 21 0 0 0 0 0 0 0 0 0 0 Inc/Dec 20 vs 21 0 0 0 0 0 0 0 0 0 0 0 0 0 0 0 0 0 0
Total Supplies & Materials Current Chgs & Oblig 54300 Workers' Comp Medical 54400 Legal Liabilities 54500 Aid To Veterans 54600 Current Charges H&I 54700 Indemnification 54800 Reserve Account 54900 Other Current Charges Total Current Chgs & Oblig Equipment 55000 Automotive Equipment 55400 Lease/Purchase 55600 Office Furniture & Equipment	67 FY18 Expenditure 0 0 0 0 0 0 0 0 FY18 Expenditure 0 0 0 0 0 0	150 FY19 Expenditure 0 0 0 0 0 116 116 116 FY19 Expenditure 0 0 0 0	525 FY20 Appropriation 0 0 0 0 0 0 250 250 250 FY20 Appropriation 0 0 0 0 0 0 0 0 0 0 0 0 0 0 0 0 0 0	525 FY21 Adopted 0 0 0 0 0 0 250 250 FY21 Adopted 0 0 0 0 0 0 0 0 0 0 0 0 0 0 0 0 0 0	0 Inc/Dec 20 vs 21 0 0 0 0 0 0 0 0 0 0 0 0 0 0 0 0 0 0 0
Total Supplies & Materials Current Chgs & Oblig 54300 Workers' Comp Medical 54400 Legal Liabilities 54500 Aid To Veterans 54600 Current Charges H&I 54700 Indemnification 54800 Reserve Account 54900 Other Current Charges Total Current Chgs & Oblig Equipment 55000 Automotive Equipment 55400 Lease/Purchase 55600 Office Furniture & Equipment 55900 Misc Equipment	67 FY18 Expenditure 0 0 0 0 0 0 0 0 0 FY18 Expenditure 0 0 0 0 0 0 0 0 0 0 0 0 0 0 0 0 0 0	150 FY19 Expenditure 0 0 0 0 0 116 116 116 FY19 Expenditure 0 0 0 0 0 0 0 0 0 0 0 0 0 0 0 0 0 0	FY20 Appropriation 0 0 0 0 0 0 250 250 250 FY20 Appropriation 0 0 0 0 2,125	525 FY21 Adopted 0 0 0 0 0 250 250 FY21 Adopted 0 0 0 2,125	0 Inc/Dec 20 vs 21 0 0 0 0 0 0 0 0 0 0 0 0 0 0 0 0 0 0 0
Total Supplies & Materials Current Chgs & Oblig 54300 Workers' Comp Medical 54400 Legal Liabilities 54500 Aid To Veterans 54600 Current Charges H&I 54700 Indemnification 54800 Reserve Account 54900 Other Current Charges Total Current Chgs & Oblig Equipment 55000 Automotive Equipment 55400 Lease/Purchase 55600 Office Furniture & Equipment 55900 Misc Equipment Total Equipment Other	67 FY18 Expenditure 0 0 0 0 0 0 0 0 FY18 Expenditure 0 0 0 0 0 0 0 0 0 0 0 0 0	150 FY19 Expenditure 0 0 0 0 0 116 116 FY19 Expenditure 0 0 0 0 0 0 0 0 0 0 0 0 0 0 0 0 0 0	525 FY20 Appropriation 0 0 0 0 0 0 250 250 FY20 Appropriation 0 0 0 2,125 2,125	525 FY21 Adopted 0 0 0 0 0 250 250 FY21 Adopted 0 0 0 2,125 2,125	Inc/Dec 20 vs 21 0 0 0 0 0 0 0 0 0 0 0 Inc/Dec 20 vs 21
Total Supplies & Materials Current Chgs & Oblig 54300 Workers' Comp Medical 54400 Legal Liabilities 54500 Aid To Veterans 54600 Current Charges H&I 54700 Indemnification 54800 Reserve Account 54900 Other Current Charges Total Current Chgs & Oblig Equipment 55000 Automotive Equipment 55400 Lease/Purchase 55600 Office Furniture & Equipment 55900 Misc Equipment Total Equipment Other 56200 Special Appropriation 57200 Structures & Improvements	67 FY18 Expenditure 0 0 0 0 0 0 0 0 0 FY18 Expenditure 0 0 0 FY18 Expenditure 0 0 0 0 0 0	150 FY19 Expenditure 0 0 0 0 0 116 116 116 FY19 Expenditure 0 0 0 0 0 FY19 Expenditure	### S25 FY20 Appropriation	FY21 Adopted 0 0 0 0 0 0 250 250 FY21 Adopted 0 0 0 2,125 2,125 FY21 Adopted 0 0 0 0 0 0 0 0 0 0 0 0 0 0 0 0 0 0	Inc/Dec 20 vs 21 0 0 0 0 0 0 0 0 0 0 0 Inc/Dec 20 vs 21 0 0 0 Inc/Dec 20 vs 21
Total Supplies & Materials Current Chgs & Oblig 54300 Workers' Comp Medical 54400 Legal Liabilities 54500 Aid To Veterans 54600 Current Charges H&I 54700 Indemnification 54800 Reserve Account 54900 Other Current Charges Total Current Chgs & Oblig Equipment 55000 Automotive Equipment 55400 Lease/Purchase 55600 Office Furniture & Equipment 55900 Misc Equipment Total Equipment Other 56200 Special Appropriation 57200 Structures & Improvements 58000 Land & Non-Structure	67 FY18 Expenditure 0 0 0 0 0 0 0 0 FY18 Expenditure 0 0 0 0 FY18 Expenditure 0 0 0 0 0 0 0 0 0 0 0 0 0 0 0 0 0 0	150 FY19 Expenditure 0 0 0 0 0 116 116 116 FY19 Expenditure 0 0 0 0 0 FY19 Expenditure 0 0 0 0 0 0 0 0 0 0 0 0 0 0 0 0 0 0	S25 FY20 Appropriation 0 0 0 0 0 0 0 0 0	FY21 Adopted 0 0 0 0 0 0 250 250 FY21 Adopted 0 0 2,125 2,125 FY21 Adopted 0 0 0 0 0 0 0 0 0 0 0 0 0 0 0 0 0 0	Inc/Dec 20 vs 21 0 0 0 0 0 0 0 0 0 0 0 Inc/Dec 20 vs 21 0 0 0 Inc/Dec 20 vs 21
Total Supplies & Materials Current Chgs & Oblig 54300 Workers' Comp Medical 54400 Legal Liabilities 54500 Aid To Veterans 54600 Current Charges H&I 54700 Indemnification 54800 Reserve Account 54900 Other Current Charges Total Current Chgs & Oblig Equipment 55000 Automotive Equipment 55400 Lease/Purchase 55600 Office Furniture & Equipment 55900 Misc Equipment Total Equipment Other 56200 Special Appropriation 57200 Structures & Improvements	67 FY18 Expenditure 0 0 0 0 0 0 0 0 0 FY18 Expenditure 0 0 0 FY18 Expenditure 0 0 0 0 0 0	150 FY19 Expenditure 0 0 0 0 0 116 116 116 FY19 Expenditure 0 0 0 0 0 FY19 Expenditure	### S25 FY20 Appropriation	FY21 Adopted 0 0 0 0 0 0 250 250 FY21 Adopted 0 0 0 2,125 2,125 FY21 Adopted 0 0 0 0 0 0 0 0 0 0 0 0 0 0 0 0 0 0	Inc/Dec 20 vs 21 0 0 0 0 0 0 0 0 0 0 0 Inc/Dec 20 vs 21 0 0 0 Inc/Dec 20 vs 21

Department Personnel

Title	Union Code	Grade	Position	FY21 Salary	Title	Union Code	Grade	Position	FY21 Salary
Admin Asst (FC)	EXM	03	1.00	59,777	Confidential Secretary	EXM	12	1.00	135,428
Chairperson (Fin Com)	EXO	NG	1.00	5,014	Financial Analyst	EXM	06	1.00	88,116
					Total			4	288,335
					Adjustments				
					Differential Payments				0
					Other				4,200
					Chargebacks				0
					Salary Savings				0
					FY21 Total Request				292,535

Program 1. Finance Commission

Matt Cahill, Manager, Organization 193100

Program Description

The Finance Commission investigates matters relating to appropriations, loans, expenditures, accounts, and methods of administration affecting the City of Boston or Suffolk County, or any department thereof which the Commission determines requires investigation. The Commission reports its findings to the Mayor, the City Council, and the general public.

Operating Budget		Actual '18	Actual '19	Approp '20	Budget '21
	Personnel Services Non Personnel	269,473 1,553	274,557 1,895	287,196 7,250	292,534 7,250
ī	Fotal	271,026	276,452	294,446	299,784